Agenda Prepared: 02/08/21 Agenda Posted: 02/08/21 Prior to: 4:00 p.m.



Paradise Recreation & Park District

6626 Skyway Paradise, CA 95969

Email: info@ParadisePRPD.com

Phone: 530-662-2037 Fax: 530-872-8619 Website: <u>www.Paradi</u>sePRPD.com

NOTICE OF BOARD OF DIRECTORS COMMITTEE MEETING

Committee: Finance Committee (Rodowick/McGreehan)

Date: Thursday, February 11, 2021

Time: 2:00 p.m.

Location: Via Teleconference

Special Notice:

Pursuant to California Governor Gavin Newsom's Executive Order N-29-20 issued on March 17, 2020, relating to the convening of public meetings in response to the COVID-19 pandemic, the Paradise Recreation and Park District will be closing the Committee Meeting to members of the public and non-essential District staff.

The public may listen to this meeting via computer or telephone. The public may submit comments prior to the meeting via email to ccampbell@paradiseprpd.com before 1:00 p.m. on the day of the meeting and they will be read into the record.

Please use the link to join the webinar: Join Zoom Meeting https://us02web.zoom.us/j/89394583808?pwd=VHZvSkVaSzI1SVBmR291NllxVHc3dz09

Or via Telephone: Dial by your location: +1 669 900 9128 US (San Jose) (or) +1 346 248 7799 US (Houston)

Meeting ID: 893 9458 3808 Password: 948710

AGENDA:

The Committee will meet to:

 Review draft 2019-20 independent audit prepared by Holly Pladson, CPA for possible Board consideration

Next Meeting: Thursday, March 11, 2021 at 2:00 p.m.

https://paradiseprpd.sharepoint.com/sites/BODMeeting/Shared Documents/_Committee.Finance/2021/_FC_2021_0211/_FC.21.0211_Agenda.docx

PARADISE RECREATION AND PARK DISTRICT

Paradise, California

REPORT TO THE BOARD OF DIRECTORS

June 30, 2020

To the Board of Directors Paradise Recreation and Park District Paradise, California

I have audited the financial statements of the governmental activities, the business-type activities, each major fund, and the aggregate remaining fund information of Paradise Recreation and Park District (the District) for the year ended June 30, 2020. Professional standards require that I provide you with information about my responsibilities under generally accepted auditing standards and *Government Auditing Standards*, as well as certain information related to the planned scope and timing of my audit. I have communicated such information to you in my letter to you dated September 24, 2020. Professional standards also require that I communicate to you the following information related to my audit.

SIGNIFICANT AUDIT MATTERS

Qualitative Aspects of Accounting Practices

Management is responsible for the selection and use of appropriate accounting policies. The significant accounting policies used by the District are described in note 1 to the financial statements. No new accounting policies were adopted and the application of existing policies was not changed during the year. I noted no transactions entered into by the District during the year for which there is a lack of authoritative guidance or consensus. All significant transactions have been recognized in the financial statements in the proper period.

Accounting estimates are an integral part of the financial statements prepared by management and are based on management's knowledge and experience about past and current events and assumptions about future events. Certain accounting estimates are particularly sensitive because of their significance to the financial statements and because of the possibility that future events affecting them may differ significantly from those expected. The most sensitive estimates affecting the District' financial statements were:

Management's estimate of other post-employment benefits, net pension liabilities, deferred outflows of resources from pensions, and deferred inflows of resources from pensions. I evaluated the key factors and assumptions used to develop these estimates in determining that they are reasonable in relation to the financial statements taken as a whole.

Certain financial statement disclosures are particularly sensitive because of their significance to financial statement users. The most sensitive disclosure affecting the financial statements was:

The disclosure of the pension plan in note 10 to the financial statements, and post-employment benefits other than pension benefits in note 11 to the financial statements.

The disclosure of COVID-19, and the effect on the District.

The financial statement disclosures are neutral, consistent, and clear.

Difficulties Encountered in Performing the Audit

I encountered no significant difficulties in dealing with management in performing and completing my audit.

Corrected and Uncorrected Misstatements

Professional standards require me to accumulate all known and likely misstatements identified during the audit, other than those that are clearly trivial, and communicate them to the appropriate level of management. Management has corrected all such misstatements. Four of the nine misstatements detected as a result of audit procedures and corrected by management were material, either individually or in the aggregate, to the District's financial statements taken as a whole. These misstatement included adjusting interest receivable from the County by \$25,966; adjusting Cash in County fair market value of \$36,250; adjusting accrued expenses by \$49,757; and adjusting fund balances by \$512,495.

Disagreements With Management

For purposes of this letter, professional standards define a disagreement with management as a financial accounting, reporting, or auditing matter, whether or not resolved to my satisfaction, that could be significant to the financial statements or the auditor's report. I am pleased to report that no such disagreements arose during the course of my audit.

Management Representations

I have requested certain representations from management that are included in the management letter dated September 24, 2020.

Management Consultations With Other Independent Accountants

In some cases, management may decide to consult with other accountants about auditing and accounting matters, similar to obtaining a "second opinion" on certain situations. If a consultation involves application of an accounting principle to the District's financial statements, or a determination of the type of auditor's opinion that may be expressed on those statements, my professional standards require the consulting accountant to check with me to determine that the consultant has all the relevant facts. To my knowledge, there were no such consultations with other accountants.

Other Audit Findings or Issues

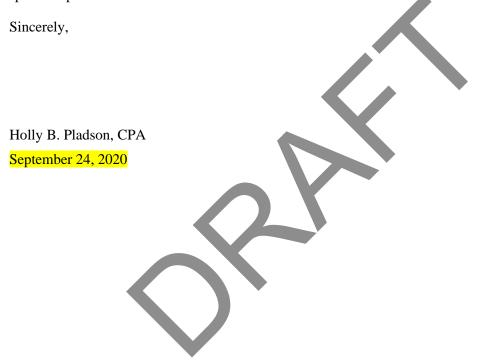
I generally discuss a variety of matters, including the application of accounting principles and auditing standards, with management each year prior to retention as the District's auditor. However, these discussions occurred in the normal course of my professional relationship and my responses were not a condition of my retention.

OTHER MATTERS

I applied certain limited procedures to management's discussion and analysis, and the budgetary comparison schedule, which is required supplementary information (RSI) that supplements the basic financial statements. My procedures consisted of inquiries of management regarding the methods of preparing the information and comparing the information for consistency with management's responses to my inquiries, the basic financial statements, and other knowledge I obtained during my audit of the basic financial statements. I did not audit the RSI and do not express an opinion or provide any assurance on the RSI.

RESTRICTION ON USE

This information is intended solely for the use of the information and use of the Board of Directors and management of the District and is not intended to be and should not be used by anyone other than these specified parties.



PARADISE RECREATION AND PARK DISTRICT

Paradise, California

FINANCIAL STATEMENTS AND REQUIRED SUPPLEMENTARY INFORMATION WITH INDEPENDENT AUDITOR'S REPORT

June 30, 2020

TABLE OF CONTENTS

June 30, 2020

	Page Number
Independent Auditor's Report	1
Board of Directors	4
Management's Discussion and Analysis Section	6
Financial Section	
Statement of Net Position	11
Statement of Functional Activities and Changes in Net Position	13
Statement of Cash Flows	14
Notes to the Financial Statements	16
Required Supplementary Information	
Budgetary Comparison Schedule	35
Notes to Required Supplementary Information	36
Other Reports/ Other Information	
Independent Auditor's Report on Internal Control Over	
Financial Reporting and on Compliance and Other Matters Based on an Audit of Financial Statements Performed in Accordance With	
Government Auditing Standards	38
Coronanda Hadinag Standards	30
Schedule of Findings and Responses	41

INDEPENDENT AUDITOR'S REPORT

To the Board of Directors Paradise Recreation and Park District Paradise, California

I have audited the accompanying financial statements of the governmental activities and business-type activities of Paradise Recreation and Park District, (the District) as of and for the year ended June 30, 2020, and the related notes to the financial statements, which collectively comprise the District's basic financial statements as listed in the table of contents.

Management's Responsibility for the Financial Statements

The District's management is responsible for the preparation and fair presentation of these financial statements in accordance with accounting principles generally accepted in the United States of America; this includes the design, implementation, and maintenance of internal control relevant to the preparation and fair presentation of financial statements that are free from material misstatement, whether due to fraud or error.

Auditor's Responsibility

My responsibility is to express opinions on these financial statements based on my audit. I conducted my audit in accordance with auditing standards generally accepted in the United States of America and the standards applicable to financial audits contained in *Government Auditing Standards*, issued by the Comptroller General of the United States, and the State Controller's *Minimum Audit Requirements and Reporting Guidelines for California Special Districts*. Those standards require that I plan and perform the audit to obtain reasonable assurance about whether the financial statements are free of material misstatement.

An audit involves performing procedures to obtain audit evidence about the amounts and disclosures in the financial statements. The procedures selected depend on the auditor's judgment, including the assessment of the risks of material misstatement of the financial statements, whether due to fraud or error. In making those risk assessments, the auditor considers internal control relevant to the District's preparation and fair presentation of the financial statements in order to design audit procedures that are appropriate in the circumstances, but not for the purpose of expressing an opinion on the effectiveness of the District's internal control. Accordingly, I express no such opinion. An audit also includes evaluating the appropriateness of accounting policies used and the reasonableness of significant accounting estimates made by management, as well as evaluating the overall presentation of the financial statements.

I believe that the audit evidence I have obtained is sufficient and appropriate to provide a basis for my audit opinion.

Opinion

In my opinion, the financial statements referred to above present fairly, in all material respects, the respective financial position of the business-type activities of the District as of June 30, 2020, and the respective changes in financial position and cash flows for the year then ended in accordance with accounting principles generally accepted in the United States of America.

Other Matters

Required Supplementary Information

Accounting principles generally accepted in the United States of America require that the management's discussion and analysis and budgetary comparison, as listed in the table of contents, be presented to supplement the basic financial statements. Such information, although not part of the basic financial statements, is required by the Governmental Accounting Standards Board (GASB), who considers it to be an essential part of financial reporting for placing the basic financial statements in an appropriate operational, economic, or historical context. I have applied certain limited procedures to the required supplementary information in accordance with auditing standards generally accepted in the United States of America, which consisted of inquiries of management about the methods of preparing the information and comparing the information for consistency with management's responses to my inquiries, the basic financial statements, and other knowledge I obtained during my audit of the basic financial statements. I do not express an opinion or provide any assurance on the information because the limited procedures do not provide me with sufficient evidence to express an opinion or provide any assurance.


Other Information

My audit was conducted for the purpose of forming an opinion on the financial statements that collectively comprise the District's basic financial statements. The comparison of budget-to-actual results on page 36 is presented for purposes of additional analysis and is not a required part of the basic financial statements.

The supplementary information is the responsibility of management and was derived from, and relates directly to, the underlying accounting and other records used to prepare the basic financial statements. Such information has been subjected to the auditing procedures applied in the audit of the basic financial statements and certain additional procedures, including comparing and reconciling such information directly to the underlying accounting and other records used to prepare the basic financial statements or to the basic financial statements themselves, and other additional procedures in accordance with auditing standards generally accepted in the United States of America. In my opinion, the accompanying supplementary information, as listed in the table of contents, is fairly stated, in all material respects, in relation to the basic financial statements as a whole.

Other Reporting Required by Government Auditing Standards

In accordance with *Government Auditing Standards*, I have also issued my report dated January 6, 2021, on my consideration of the District's internal control over financial reporting and on my tests of its compliance with certain provisions of laws, regulations, contracts, and grant agreements and other matters. The purpose of that report is solely to describe the scope of my testing of internal control over financial reporting and compliance and the results of that testing, and not to provide an opinion on the effectiveness of the District's internal control over financial reporting or on compliance. That report is an integral part of an audit performed in accordance with *Government Auditing Standards* in considering the District's internal control over financial reporting and compliance.





2020 BOARD OF DIRECTORS

BOARD MEMBERS TERM EXPIRATION

Mary Bellefeuille, Chairperson December 2022

Al McGreehan, Vice-Chairperson December 2022

Robert Anderson, Secretary December 2020

Julie Van Roekel, Director December 2020

Steve Rodowick, Director December 2022

DISTRICT MANAGER

Dan Efseaff

DISTRICT ACCOUNTANT

Catherine Merryfield



PARADISE RECREATION AND PARK DISTRICT

MANAGEMENT'S DISCUSSION AND ANALYSIS

This discussion and analysis of the Paradise Recreation and Park District's (the District) financial performance during the stated period provides an overview of the District's operational activities that had an impact on the financial performance of the District.

This report consists of a series of financial statements with accompanying notes. The Statements of Net Position reflects the financial position of the District as of June 30, 2020 and June 30, 2019. The Statements of Functional Activities and Changes in Net Position provide the results from operations through the fiscal years ended June 30, 2020 and June 30, 2019, and reflect how the operating results for the fiscal years affected the Statements of Net Position.

The statements referenced above include all assets and liabilities using the accrual basis of accounting, which is similar to accounting used by most private-sector companies. Accrual of current year's revenues and expenses are taken into account regardless of when cash is received or paid.

As a result of the spread of the COVID-19 coronavirus, economic uncertainties have arisen which are likely to negatively impact revenues. Other financial impacts could occur, though such potential impact is unknown at this time.

This is a challenging time not only for our country but also for the community. The District takes the safety and health of our community and staff very seriously. The District has chosen to take actions to limit the spread of the virus. Therefore, the District has made the tough decision to cancel or postpone programs in several areas.

The notes that follow the financial statements provide additional information that is essential to a full understanding of the data provided in the financial statements.

The following summarizes the net position of the District and the change in net position from the prior fiscal year.

	 2019	 2020
ASSETS	_	
CURRENT ASSETS Cash and cash equivalents Receivables and other current assets	\$ 2,821,795 1,000	\$ 3,587,537 26,966
Total Current Assets	2,822,795	3,614,503
DESIGNATED AGENCY FUND	2,177	2,177
LOAN RECEIVABLE	300,322	300,322
CAPITAL ASSETS - NET	 2,646,059	 2,505,431
TOTAL ASSETS	5,771,353	6,422,433
DEFERRED OUTFLOWS OF RESOURCES FROM PENSIONS	 155,419	 159,962
TOTAL ASSETS AND DEFERRED OUTFLOWS OF RESOURCES FROM PENSIONS	\$ 5,926,772	\$ 6,582,395

	_	2019	2020
LIABILITIES			
CURRENT LIABILITIES			
Accounts payable and accrued liabilities	\$	31,874	\$ 101,928
Deferred revenue		2,814	52,870
Other current liabilities		37,660	1,000
Total Current Liabilities		72,348	 155,798
NONCURRENT LIABILITIES			
Compensated absences		40,145	39,823
Net pension liability		304,548	359,790
Other post employment benefits		37,978	 34,236
Total Noncurrent Liabilities		382,671	 433,849
TOTAL LIABILITIES		455,019	 589,647
DEFERRED INFLOWS OF RESOURCES			
FROM PENSIONS		21,921	 39,239
NET POSITION			
Non-Spendable			
Invested in capital assets - net of related debt		2,646,059	2,505,431
Restricted		, ,	, ,
Restricted for Impact and Development		471,173	790,446
Restricted for special projects		81,718	134,313
Unrestricted			
Assigned		630,000	630,000
Unassigned		1,620,882	 1,893,319
TOTAL NET POSITION		5,449,832	5,953,509
TOTAL NET POSITION, LIABILITIES			
AND DEFERRED INFLOWS OF			
RESOURCES FROM PENSIONS	\$	5,926,772	\$ 6,582,395

- Cash and cash equivalents have increased primarily due to backfill property tax and CalOES/ FEMA recovery payments.
- Capital Assets Net decreased due to annual depreciation expense.
- The change in deferred outflows and deferred inflows is a result of a CalPERS actuarial study.
- The decrease in deferred revenue is due to the loss of programs as a result of COVID-19.

MANAGEMENT'S DISCUSSION AND ANALYSIS

• The increase of yet to be designated (Unassigned Reserves) as of June 30, 2020 is primarily due to CalOES/FEMA recovery payments.

The following is a summary of the functional activities (revenues and expenditures) and changes in net position of the District for the current and prior fiscal year.

	 2019	 2020
REVENUES		
Program service fees	\$ 207,778	\$ 137,693
Property taxes	1,569,394	1,800,111
Impact and development fees	87,345	227,012
Grant revenue	-	652,202
Donations	-	63,303
Investment income	26,140	51,182
Loss on disposal of assets	(10,893)	(82,464)
Insurance recoveries	1,148,000	-
Other revenue	 28,878	 15,404
Total Revenues	 3,056,642	2,864,443
EXPENDITURES:		
Salaries and benefits	1,166,719	1,087,399
Services and supplies	631,177	1,023,786
Depreciation	255,427	 249,581
Total Expenditures	2,053,323	 2,360,766
EXCESS OF REVENUES OVER EXPENDITURES	1,003,319	503,677
Net Position - Beginning of Year	 4,446,513	 5,449,832
Net Position - End of Year	\$ 5,449,832	\$ 5,953,509

- Program Service Fees were reduced due to COVID-19.
- Impact Fee increase is due to rebuilding efforts after the Camp Fire.
- The new line of \$63,303 in Donations is due to Paradise Ice Rink sponsors and donations.
- Investment income increase is due to changes in banking relationships and investment strategies.
- The increase of Loss on Disposal of Assets is due to the removal of Lakeridge CIP account from the Balance Sheet.
- The reduction in Salaries and Benefits is due to the reduced workforce due to on-going impact of the Camp Fire and impacts of COVID-19.

MANAGEMENT'S DISCUSSION AND ANALYSIS

The Board of Directors adopts an annual in budget in June for the following fiscal year, beginning on July 1. Performance to budget is monitored by the Board throughout the year. Following is a summary of actual results in comparison to the budget.

	 2020	 Budget
REVENUES		
Program service fees	\$ 137,693	\$ 276,400
Property taxes	1,800,111	1,445,600
Impact fee	227,012	63,200
Grant revenue	652,202	144,200
Donations	63,303	66,000
Investment income	51,182	7,000
Loss on disposal of assets	(82,464)	-
Other revenue	15,404	4,000
Total Revenues	2,864,443	2,006,400
EXPENDITURES Salaries and benefits Services and supplies Depreciation	1,087,399 1,023,786 249,581	 1,409,980 765,250
Total Expenditures	2,360,766	2,175,230
EXCESS (DEFICIT) OF REVENUES OVER EXPENDITURES	\$ 503,677	\$ (168,830)

Requests for Information:

This report is designed to provide a general overview of the District's finances. Questions concerning any of the information provided in this report should be addressed to the District Manager, Paradise Recreation and Park District, 6626 Skyway, Paradise CA 95969.



STATEMENT OF NET POSITION

			Nonmajor	
	General	Gov	e rnme ntal	
June 30, 2020	Fund		Funds	 Totals
ASSETS				
CURRENT ASSETS				
Cash and cash equivalents	\$ 3,453,653	\$	133,884	\$ 3,587,537
Accounts receivable	20,298		206	20,504
Interest receivable	5,239		223	5,462
Deposits and other assets	1,000			 1,000
Total Current Assets	3,480,190		134,313	3,614,503
DESIGNATED AGENCY FUND	2,177		-	2,177
LOAN RECEIVABLE	300,322		-	300,322
CAPITAL ASSETS - NET	 2,505,431			 2,505,431
TOTAL ASSETS	6,288,120		134,313	6,422,433
DEFERRED OUTFLOWS OF RESOURCES FROM PENSIONS	 159,962			159,962
TOTAL ASSETS AND DEFERRED OUTFLOWS OF				
RESOURCES FROM PENSIONS	\$ 6,448,082	\$	134,313	\$ 6,582,395

The accompanying notes are an integral part of these financial statements.

STATEMENT OF NET POSITION

June 30, 2020		General Fund	No Govern	onmajor mental Funds	Totals	 Governmental Activities
LIABILITIES						
CURRENT LIABILITIES Accounts payable Accrued payroll and liabilities Deferred revenue Deposits held for others	\$	45,345 56,583 52,870 1,000	\$		\$ 45,345 56,583 52,870 1,000	\$ 45,345 56,583 52,870 1,000
Total Current Liabilities		155,798			 155,798	155,798
NONCURRENT LIABILITIES Compensated absences Net pension liability Other post employment benefits	D	39,823 359,790 34,236		- - -	39,823 359,790 34,236	39,823 359,790 34,236
Total Noncurrent Liabilities		433,849			433,849	 433,849
TOTAL LIABILITIES		589,647			589,647	 589,647
DEFERRED INFLOWS OF RESOURCES FROM PENSIONS		39,239			 39,239	 39,239
NET POSITION Non-Spendable	,	505 421			2 505 421	2.505.421
Invested in capital assets - net of related debt		2,505,431		=	2,505,431	2,505,431
Restricted Restricted for Impact and Development Restricted for special projects		790,446		- 134,313	790,446 134,313	790,446 134,313
Unrestricted Assigned Unassigned	1	630,000 ,893,319		- -	 630,000 1,893,319	 630,000 1,893,319
TOTAL NET POSITION	5	5,819,196		134,313	5,953,509	 5,953,509
TOTAL NET POSITION, LIABILITIES AND DEFERRED INFLOWS OF RESOURCES FROM PENSIONS	\$ 6	5,448,082	\$	134,313	\$ 6,582,395	\$ 6,582,395

The accompanying notes are an integral part of these financial statements.

STATEMENT OF FUNCTIONAL ACTIVITIES AND CHANGES IN NET POSITION

		General	Gov	Nonmajor vernmental	
Year Ended June 30, 2020		Fund		Funds	 Totals
OPERATING REVENUES					
Program service fees	\$	88,686	\$	49,007	\$ 137,693
Property taxes		1,800,111		_	1,800,111
Impact and development fees		227,012		-	227,012
Grant revenue		652,202		_	652,202
Donations		63,303		-	63,303
Other operating revenues		15,404			15,404
Total Operating Revenues	-	2,846,718		49,007	 2,895,725
OPERATING EXPENSES					
Salaries and benefits	4	1,087,399		_	1,087,399
Services and supplies		1,023,786		_	1,023,786
Depreciation		249,581		-	249,581
Total Operating Expenses		2,360,766		-	2,360,766
Operating Income (Loss)		485,952		49,007	 534,959
NONOPERATING REVENUE (EXPENSE)					
Investment income		47,594		3,588	51,182
Loss on disposal of assets		(82,464)		<u>-</u>	(82,464)
Total Nonoperating Revenue (Expense)		(34,870)		3,588	 (31,282)
CHANGE IN NET POSITION		451,082		52,595	503,677
Net Position - Beginning of Year		5,368,114		81,718	5,449,832
Net Position - End of Year	\$	5,819,196	\$	134,313	\$ 5,953,509

 $\label{thm:companying} \textit{notes are an integral part of these financial statements}.$

STATEMENT OF CASH FLOWS

		General	Gove	Nonmajor Governmental		
Year Ended June 30, 2020		Fund		Funds		Totals
CASH FLOWS FROM OPERATING ACTIVITIES						
Receipts from customers Receipts from taxes and impact fees	8	147,095	↔	48,801	↔	195,896
Receipts from grants		702,258		ı		702,258
Payments to suppliers Payments to employees		(1,010,315) (1,003,523)				(1,003,523)
Net Cash Provided by Operating Activities		862,638		48,801		911,439
CASH FLOWS FROM CAPITAL AND RELATED FINANCING ACTIVITIES	/					
Capital assets purchased		(191,417)		1		(191,417)
Net Cash Used by Capital and Related Financing Activities		(191,417)		1		(191,417)
CASH FLOWS FROM INVESTING ACTIVITIES						
Investment income		42,355		3,365		45,720
Net Cash Provided by Investing Activities		42,355		3,365		45,720
Net Change in Cash and Cash Equivalents		713,576		52,166		765,742
Cash and Cash Equivalents - Beginning of Year		2,740,077		81,718		2,821,795
Cash and Cash Equivalents - End of Year	\$	3,453,653	8	133,884	8	3,587,537

The accompanying notes are an integral part of these financial statements.

	General Fund	Gove	Governmental Funds		Totals	
RECONCILIATION OF OPERATING INCOME TO NET CASH PROVIDED BY OPERATING ACTIVITIES						
Operating income Adjustments to reconcile operating income to net cash provided by operating activities:	485,952	\$	49,007	\$	534,959	
Depreciation Pension expense	249,581 64,275		1 1		249,581 64,275	
Changes in net assets and liabilities: Accounts receivable	(20,298)		(206)		(20,504)	
Prepaid expenses Accounts payable	13,471				13,471	
Accrued payroll and liabilities	19,923		ı		19,923	
Deferred revenue Compensated absences	50,056 (322)				50,056	
Net Cash Provided by Operating Activities	862,638	↔	48,801	⊗	911,439	

The accompanying notes are an integral part of these financial statements.

June 30, 2020

1. SUMMARY OF SIGNIFICANT ACCOUNTING POLICIES

The following is a summary of significant accounting policies followed in the preparation of the financial statements.

Reporting Entity Paradise Recreation and Park District (the District) is a political subdivision of the State of California and was incorporated in 1948. The District provides recreation facilities and programs to residents of Paradise, the Butte Creek Canyon area, and the unincorporated communities of Magalia, Paradise Pines, Concow, and Yankee Hill. The District encompasses approximately 172 square miles and manages nearly 500 acres of park land and facilities.

The District was formed under Section 5780-5791 of the *Public Resources Code* Article V, and is governed by a five-member Board of Directors elected by the voters of the District. A salaried general manager administrates the operations of the District in accordance with policies adopted by the Board of Directors. These financial statements encompass all fiscal activities conducted by the District.

The District's basic financial statements include the operations of all organizations for which the Board of Directors exercises oversight responsibility. Oversight responsibility is demonstrated by financial interdependency, selection of the governing authority, designation of management, ability to significantly influence operations, and accountability of fiscal matters.

Basis of Accounting The District utilizes the proprietary fund method of accounting. Revenues and expenses are recognized on the accrual basis of accounting using the economic resources method. Revenues are recorded when earned or, for property tax revenues, in the period for which levied. Expenses are recorded when a liability is incurred, regardless of the timing of the related cash flows.

Basis of Presentation The accounts of the District are organized and operated on the basis of funds. A fund is an independent fiscal and accounting entity with a self-balancing set of accounts established for the purpose of carrying on specific activities or attaining certain objectives in accordance with special regulation, restrictions, or limitations. The District's resources are accounted for in these individual funds based on the purpose for which they are to be spent and the means by which spending activity is controlled. For financial reporting, these funds have been grouped into the fund types discussed below:

Governmental Fund Types Governmental funds are used to account for the District's expendable financial resources and related liabilities (except those accounted for in proprietary and similar trust funds). The measurement focus is based upon determination of changes in financial position. Following are the District's governmental funds:

General Fund – This fund accounts for all the financial resources not required to be accounted for in another fund. This fund consists primarily of general government-type activities.

Special Projects Fund – accounts for funds received from special assessments for specific park and recreation facilities and operations.

June 30, 2020

Restricted Assets Restricted assets are financial resources generated for a specific purpose, such as construction of improvements and financing of debt obligations. These amounts are restricted, as their use is limited by applicable bond covenants or other external requirements.

Budgetary Control The District's fiscal year is the 12-month period beginning July 1. The general budget policy is that the District submit to the Butte County Auditor a board-approved budget estimating revenues and expenditures for the subsequent fiscal year prior to June 30. The final budget is legally enacted by a board resolution on or before August 10 after necessary adjustments, if any, have been made. Within certain legal restrictions, adjustments to final budget amounts may be made by the Board of Directors during the year to account for unanticipated occurrences.

Compensated Absences Compensated absences represent the vested portion of accumulated vacation. The liability for accumulated leave includes all salary-related payments that are directly and incrementally connected with leave payments to employees, such as vacation and sick leave. A current liability has been recorded for these vested leave accruals, which are expected to be used within the next fiscal year. At June 30, 2020, a long-term liability of \$39,823 for unpaid vacation and sick leave has been recorded in the statement of net position.

Property Taxes The District receives property taxes from Butte County (County), which has been assigned the responsibility for assessment, collection, and apportionment of property taxes for all taxing jurisdictions within the County. The District's property taxes are levied each July 1, on the assessed values of the prior January 1, for all real and personal property located in the District. Property sold after the assessment date (January 1) is reassessed and the amount of supplemental property tax levied is prorated. Secured property taxes are due in two installments on November 1, and February 1, and are delinquent after December 10 and April 10, respectively. Property taxes on the unsecured roll are due on January 1 lien date and become delinquent if unpaid by August 31. Property tax revenues are recognized in the fiscal year they are received. The District received approximately 62% of its operating revenue in 2020 from property taxes.

The District participates in the County "Teeter Plan" method of property tax distribution and thus receives 100% of the District's apportionment each fiscal year, eliminating the need for an allowance for uncollectible taxes. The County, in return, receives all penalties and interest on the related delinquent taxes. Under the Teeter Plan, the County remits property taxes to the District based on assessments, not collections, according to the following schedule: 55 percent in December, 40 percent in April, and 5 percent at the end of the fiscal year.

Revenue Recognition Revenue from grants is recognized to the extent of incurred expenses, up to the grant ceiling. Any excess of expenses incurred over cash received is recorded as a receivable; any excess of cash received over expenses incurred is recorded as deferred revenue.

The District uses the allowance method to determine uncollectible revenue. The allowance is based on prior years' experience and management's analysis of specific grant agreements, if applicable.

Cash and Cash Equivalents Cash and cash equivalents include cash on hand, demand deposits in a financial institution, and deposits in the Butte County Treasury (County). The accounts at the financial institution includes money market accounts as well as an account that serves as a clearing account into which the District makes daily deposits and then writes a check at least once each month for deposit to the County.

June 30, 2020

The District maintains substantially all of its cash in the County treasury as part of a common investment pool. Deposits in the pool are valued using the amortized cost method (which approximates fair value) and includes accrued interest. The pool has deposits and investments with a weighted-average maturity of less than two years. As of June 30, 2020, the fair value of the pool is 100.0184% of the carrying value, which amounted to a net increase of \$29,997. The net change in fair value amounted to a decrease of \$6,253 for the year ended June 30, 2020. Information regarding the amount of dollars invested in derivatives with the County was not available. The pool is subject to regulatory oversight by the Treasury Oversight Committee as required by *California Government Code*, Section 27130. The District is considered to be a voluntary participant in the County investment pool.

Fair Value Measurements The District measures some assets for fair value on a recurring basis as described in note 2. The District may be required, from time to time, to measure certain assets and liabilities at fair value on a non-recurring basis.

The District classifies its fair value assets and liabilities into a hierarchy of three levels based on the markets in which they are traded and the reliability of the assumptions used to determine fair value. The asset or liability measurement level within the hierarchy is based on the lowest level of any assumption that is significant to the measurement.

Valuations within the hierarchy levels are based on the following:

- Level 1: Quoted market prices for identical instruments traded in active exchange markets.
- Level 2: Quoted prices for similar instruments in active markets, quoted prices for identical or similar instruments in markets that are not active, and model-based valuation techniques for which all significant assumptions are observable or can be corroborated by observable market data.
- Level 3: Model-based techniques that use at least one significant assumption not observable in the market.

These unobservable assumptions reflect an organization's estimates of assumptions that market participants would use on pricing an asset or liability. Valuation techniques include management's judgment and estimation which may be significant.

Following is a description of the valuation methodologies used for assets measured at fair value. There have been no changes in the methodologies used during the year ended June 30, 2020.

Designated Agency Fund: Each beneficiary in the investment pool held by North Valley Community Foundation (the Foundation) is assigned units based on the fair market value of the assets at the time they are transferred to the Foundation. Shares in the investment pool are valued daily based on the underlying securities owned. The investments in the investment pool are primarily made up of cash, cash equivalents, and mutual funds (level 2 inputs).

June 30, 2020

Use of Estimates The preparation of financial statements, in conformity with accounting principles generally accepted in the United States of America, requires management to make estimates and assumptions that affect the reported amounts of assets and liabilities and disclosure of contingent assets and liabilities at the date of the financial statements, as well as the reported amounts of revenues and expenses during the reporting period. Actual results could differ from those estimates.

Capital Assets Capital assets are reported at historical cost, or in the case of donated items, at fair market value on the date donated. Capital assets include land, buildings and building improvements, and equipment. Capital assets are defined by the District as assets with an initial, individual cost of \$5,000 or more.

The costs of normal maintenance and repairs that do not add to the value of the asset or materially extend assets lives are not capitalized. Major outlays for capital assets and improvements are capitalized as projects are constructed. Depreciation is recorded in the financial statements on the straight-line basis over the estimated useful life of the assets as follows:

Buildings 25 Years
Building improvements 5-15 Years
Equipment 5-7 Years
Vehicles 7 Years

Net Position/ Fund Balances Under GASB 54, fund balance for governmental funds should be reported in classifications that comprise a hierarchy based primarily on the extent to which the government is bound to honor constraints on the specific purpose for which amounts in those funds can be spent. Fund balances are broken out in five categories:

- Nonspendable Fund Balance this fund balance classification includes amounts that cannot be spent because they are either not in spendable form (i.e. prepaid expenses) or legally or contractually required to be maintained intact.
- Restricted Fund Balance this fund balance classification should be reported when there are constraints placed on the use of resources externally (by creditors, grant sources, contributors, etc.) or imposed by law or enabling legislation.
- Committed Fund Balance this fund balance classification can only be used for specific purposes pursuant to constraints imposed by formal action of the government's highest level of decision-making authority (i.e. fund balance designations passed by board resolution).
- Assigned Fund Balance this fund balance classification are amounts that are constrained by the government's intent to be used for specific purposes, but are neither restricted nor committed.
- Unassigned Fund Balance this fund balance classification is the residual classification for the general fund.

June 30, 2020

Deferred Revenue Activity fees paid prior to the utilization of the services are recorded as deferred revenue.

Deferred Outflows/ Inflows of Resources From Pensions In addition to assets, the statement of net position includes a separate section for deferred outflows of resources. This separate financial statement element, deferred outflows of resources, represents a consumption of net position that applies to a future period which will only be recognized as an outflow of resources (expense) in the future. District pension contributions subsequent to the measurement date related to pension plans, are reported as deferred outflows of resources in the government-wide statement of net position. District pension contributions subsequent to the measurement date will be amortized during the next fiscal year.

In addition to liabilities, the statement of net position includes a separate section for deferred inflows of resources. This separate financial statement element, deferred inflows of resources, represents an acquisition of net position that applies to a future period and would only be recognized as an inflow of resources (revenue) at that time.

Changes in proportion and differences between the District's contributions and proportionate share of pension contributions, the District's proportionate share of the net difference between projected and actual earnings on pension plan investments, changes in assumptions, and the differences between the District's expected and actual experience, are reported as deferred inflows of resources or deferred outflows of resources in the government-wide statement of net position. These amounts are amortized over the estimated service lives of the pension plan participants.

Net Pension Liability For purposes of measuring the net pension liability, deferred outflows of resources/ deferred inflows of resources related to pension, and pension expense, information about the fiduciary net position of the California Public Employees' Retirement System (CalPERS), and additions to/ deductions from CalPERS's fiduciary net position, have been determined on the same basis as they are reported by CalPERS. For this purpose, benefit payments (including refunds of employee contributions) are recognized when due and payable with the benefit terms. Investments are reported at fair value.

Operating Income and Expenses The statement of functional activities and changes in net position distinguishes between operating and nonoperating income and expenses. Operating revenues include all revenues received in order to provide recreation services. These revenues are received from program service fees which are from recreational activities, property taxes, impact fees, and grant revenue. Operating expenses are all expenses incurred to provide operating income, other than financing costs. Nonoperating revenues and expenses include interest income, interest expense, and other nonoperating revenues.

June 30, 2020

2. CASH AND CASH EQUIVALENTS

The District is required under state statutes to deposit most of its money in the County Treasury, which in turn pays the claims of the District. The County Treasury is limited in its investments by *California Government Code*, Section 53635, pursuant to Section 53601, to invest in demand deposits with financial institutions, savings accounts, certificates of deposits, U.S. Treasury securities, federal agency securities, state of California notes or bonds, notes or bonds of agencies within the state of California, obligations guaranteed by the Small Business Administration, bankers' acceptances, commercial paper, and the Local Agency Investment Fund (LAIF) of the state of California. The deposits in the County Treasury pooled funds are unrated.

The District also has cash in money market accounts at a financial institution and cash on hand.

Cash and cash equivalents consisted of the following:

June 30, 2020	Maturities Fair Value
Petty Cash	\$ 300
Deposits (1)	1,930,955
Investments That are Not Securities (2)	
County Treasury investment pool	1.7 years average 1,656,282
Total	\$ 3,587,537

- (1) **Deposits** The carrying amount of deposits includes checking accounts, savings accounts, nonnegotiable certificates of deposit, and money market accounts at financial institutions, if any.
- (2) Investments That are Not Securities A "security" is a transferable financial instrument that evidences ownership or creditorship, whether in physical or book-entry form. Investments that are not securities do not have custodial credit risk because they do not involve a transferable financial instrument. Thus, they are not categorized into custodial credit risk categories.

Custodial Credit Risk

Custodial credit risk is the risk that in the event of a bank failure, the District's deposits may not be returned. The District has a collateralization agreement with the bank, which mitigates custodial credit risk. The cash balances in the bank at June 30, 2020, amounted to \$1,951,134. Deposits amounting to \$250,000 are covered by depository insurance, and the balance is subject to the collateralization agreement.

June 30, 2020

Concentration of Credit Risk - Investments

California Government Code, Section 53635, places the following concentration limits on the county investment pool:

No more than 40% may be invested in eligible commercial paper; no more than 10% may be invested in the outstanding commercial paper of any single issuer; and no more than 10% of the outstanding paper of any single issuer may be purchased.

California Government Code, Section 53601, places the following concentration limits on the District's investments:

No more than 5% may be invested in the securities of any one issuer, except the obligations of the U.S. government, U.S. government agencies, and U.S. government-sponsored enterprises; no more than 10% may be invested in any one mutual fund; no more than 25% may be invested in commercial paper; no more than 10% of the outstanding commercial paper of any single issuer may be purchased; no more than 30% may be invested in bankers' acceptances of any one commercial bank; no more than 30% may be invested in negotiable certificates of deposit; no more than 20% may be invested in repurchase agreements or reverse repurchase agreements; and no more than 30% may be invested in medium-term notes.

Fair Value Measurements

The District categorizes its fair value measurements within the fair value hierarchy established by accounting principles generally accepted in the United States of America.

The District has the following recurring fair value measurements as of June 30, 2020:

• County treasurer's investment pool of \$1,656,282 are valued using quoted prices for similar instruments in active market and quoted prices for identical or similar instruments in markets that are not active (level 2 inputs).

3. INTERFUND RECEIVABLE (PAYABLE)

Occasionally, the Special Projects Fund has been underwritten by the General Fund for operating costs not covered by the annual property tax assessment or developer fees. Any interfund receivable (payable) represents the amount due to the General Fund for these costs.

June 30, 2020

4. CAPITAL ASSETS

Changes in capital assets consist of the following:

	Balance				FD 4	Balance
June 30	2019	Additions	Re	tirements	Transfers	2020
NONDEPRECIATING CAPITAL ASSETS						
Land	\$ 750,089	\$ -	\$	-	\$ -	\$ 750,089
Construction in progress	 82,464	-		-	(82,464)	
Total Nondepreciating Capital Assets	 832,553	-		-	(82,464)	750,089
DEPRECIATING CAPITAL ASSETS						
Buildings and improvements	5,731,566	-		(93,250)	82,464	5,720,780
Equipment	360,422	191,417		-	-	551,839
Subtotal	6,091,988	191,417		(93,250)	82,464	6,272,619
Less: Accumulated depreciation	(4,278,482)	(249,581)		10,786	-	(4,517,277)
Total Depreciating Capital Assets	1,813,506	(58,164)		(82,464)	82,464	1,755,342
Total Capital Assets - Net	\$ 2,646,059	\$ (58,164)	\$	(82,464)	\$ -	\$ 2,505,431

Depreciation for the year ended June 30, 2020 was \$249,581.

5. COMPENSATED ABSENCES

The schedule of changes in compensated absences follows:

Balance	Amount		Amount		Ju	Balance	
June 30, 2019	Earne d		Paid			June 30, 2020	
Compensated absences \$ 40,145	\$	28,392	\$	(28,714)	\$	39,823	

6. LINES OF CREDIT

The following is a summary of the District's outstanding lines of credit:

June 30, 2020		Interest Rate	Cr	edit Limit	Balance		
Mechanics Bank		13.24%	\$	25,000	\$	3,724	
Umpqua Bank		21.99%		N/A		4,316	
	Total		\$	25,000	\$	8,040	

The balances for the lines of credit are included in accounts payable, and are typically paid in full at the end of each month. The Umpqua Bank line of credit must be paid in full each month.

June 30, 2020

7. FEMA DISASTER LOAN

On June 12, 2020, the District received and signed a promissory note with Federal Emergency Management Agency (FEMA) for disaster loan assistance, under the Community Disaster Loan program. The loan is for \$521,589, with interest at 0.0375% per year. The loan, if used, is due and payable on June 11, 2025. As of June 30, 2020, the District has not used any of these funds.

8. OPERATING LEASES

The District leases office space, park use, and a copier. The lease for the main office is from January 21, 2003 through December 31, 2052, at the current rate of \$1,273.75 per quarter. Use of one of the parks is leased from July 1, 2016 through June 30, 2041 at \$500 per year. The copier is leased for \$204 per month, from December 2017 through December 2022. In addition, the District has entered into a lease agreement with Paradise High School for a 15-year lease of the facilities from July 1, 2016 to June 30, 2031 in exchange for the District contributing \$15,000 towards the development of new courts, with a date not yet determined. Future minimum lease payments are as follows:

Year Ending June 30	
2021	\$ 8,046
2022	8,046
2023	6,821
2024	5,595
2025	5,595
2026 - 2030	27,975
2031 - 2035	27,975
2036 - 2040	26,975
2041 - 2045	25,475
2046 - 2050	25,475
2051 - 2055	12,738
Total Minimum Future Rental Expense	\$ 180,716

9. APPROPRIATIONS LIMIT

The District establishes appropriation limits, pursuant to Section 9c of Article XIII B of the *California Constitution*, since the District's ad valorem tax on property exceeded \$.125 per \$100 assessed valuation in the 1977-78 fiscal year.

The District's Board established the appropriation limits for the 2019-2020 fiscal year to be \$2,300,081.

June 30, 2020

10. GENERAL INFORMATION ABOUT THE PENSION PLAN

Qualified employees are covered under a cost-sharing multiple-employer defined benefit pension plan maintained by an agency of the state of California. Qualified permanent and probationary employees are members of CalPERS.

California Public Employees' Retirement System

Plan Description Qualified permanent and probationary employees of the District participate in the Miscellaneous Plan of PRPD (the Plan) under CalPERS, a cost-sharing multiple-employer public employee retirement system defined benefit pension plan administered by CalPERS. Benefit provisions are established by state statue, as legislatively amended, within the Public Employees' Retirement Law. CalPERS issues a publicly available financial report that can be obtained at www.calpers.ca.gov.

Benefits Provided The Plan provides retirement, disability benefits, and death benefits to plan members and beneficiaries. The benefits are based on members' years of service, age, final compensation, and benefit formula. Members become fully vested in their retirement benefits earned to date after five years of credited service.

Contributions Member contribution rates are defined by law. Employer contribution rates are determined by periodic actuarial valuations. The actuarial methods and assumptions used for determining the rate are those adopted by the CalPERS Board of Administration. Active plan members are required to contribute 7.00% of their salary, which is partially paid by the District depending on the employee group. The District is moving towards employees covering 100% of the employee portion. The required employer contribution for the 2019-20 fiscal year was 9.68%.

The District's contribution to CalPERS for the fiscal year ended June 30, 2020, was \$65,515.

Pension Liabilities, Pension Expense, Deferred Outflows of Resources, and Deferred Inflows of Resources Related to Pensions

At June 30, 2020, the District reported a net pension liability of \$359,790 for its proportionate share of the net pension liability. The net pension liability was measured as of June 30, 2019, and the total pension liability used to calculate the net pension liability was determined by an actuarial valuation as of June 30, 2018, rolled forward to June 30, 2019, using standard update procedures. The District's portion of the net pension liability was based on a projection of the District's long-term share of contributions to the pension plan relative to the projected contributions of all participating organizations and the state of California, actuarially determined. At June 30, 2019, the District's proportionate share was 0.0127%.

June 30, 2020

For the year ended June 30, 2020, the District recognized pension expense of \$85,570. The District reported deferred outflows of resources and deferred inflows of resources related to pensions from the following sources:

		Deferred Outflows	Deferred Inflows
June 30, 2020		Resources	Resources
Net difference between projected and actual earnings			
on pension plan investments	\$	-	\$ 6,290
Differences between District contributions and			
proportionate share of contributions		3,040	24,931
Differences between expected and actual experience		24,989	1,936
Changes in assumptions		17,156	6,082
Changes in proportions		49,262	-
District contributions subsequent to the			
measurement date	`	65,515	_
Total	\$	159,962	\$ 39,239

The \$65,515 reported as deferred outflows of resources related to pensions, resulting from District contributions subsequent to the measurement date will be recognized as a reduction of the net pension liability in the year ended June 30, 2020. Other amounts reported as deferred outflows of resources and deferred inflows of resources related to pensions will be recognized in pension expense as follows:

Year Ending June 30	
2021 2022 2023	\$ 45,836 5,429 2,672
2023	1,271
Total	\$ 55,208

June 30, 2020

Actuarial Assumptions

The total pension liability in the June 30, 2018, actuarial valuation for CalPERS was determined using the following actuarial assumptions, applied to all periods included in the measurement:

Valuation date	June 30, 2018
Measurement date	June 30, 2019
Actuarial cost method	Entry age normal
Actuarial assumptions:	
Discount rate	7.15%
Inflation	2.50%
Salary increases	Varies by entry age and service
Investment rate of return	7.15%, net of pension plan investment and administrative expenses; includes inflation

CalPERS uses custom mortality tables to best fit the patterns of mortality among its members. The mortality table used was developed based on CalPERS specific data. The table includes 20 years of mortality improvements using Society of Actuaries scale BB.

The Actuarial assumptions used in the June 30, 2018, valuation were based on the results of an actuarial experience study for the period July 1, 1997, through June 30, 2015.

The long-term expected rate of return on pension plan investments was determined using a building block method in which best-estimate ranges of expected future real rates of return (expected returns, net of pension plan investment expense and inflation) are developed for each major asset class. In determining the long-term expected rate of return, CalPERS took into account both short-term and long-term market return expectations as well as the expected pension fund cash flows. Using historical returns of all the funds' asset classes, expected compound (geometric) returns were calculated over the short-term (first 10 years) and the long-term (11-60 years) using a building-block approach. Using the expected nominal returns for both short-term and long-term, the present value of benefits was calculated for each fund. The expected rate of return was set by calculating the single equivalent expected return that arrived at the same present value of benefits for cash flows as the one calculated using both short-term and long-term returns. The expected rate of return was then set equivalent to the single equivalent rate calculated above and rounded down to the nearest one quarter of a percent.

June 30, 2020

The table below reflects the long-term expected real rate of return by asset class. The rate of return was calculated using the capital market assumptions applied to determine the discount rate and asset allocation.

Target Allocation		Rate of Return Years 1 - 10	Rate of Return Years 11+
Asset Class			
Global equity	50%	4.80%	5.98%
Global fixed income	28%	1.00%	2.62%
Inflation sensitive	0%	0.77%	1.81%
Private equity	8%	6.30%	7.23%
Real estate	13%	3.75%	4.93%
Liquidity	1%	0.00%	-0.92%
Total	100%		

Discount Rate

The discount rate used to measure the total pension liability was 7.15%. The amortization and smoothing periods recently adopted by CalPERS were utilized to determine whether the municipal bond rate should be used in the calculation of a discount rate. A projection of expected benefit payments and contributions was performed to determine if the assets would run out. The test revealed the assets would not run out. Therefore, the long-term expected rate of return on pension plan investments was applied to all periods of projected benefit payments to determine the total pension liability.

Sensitivity of the District's Proportionate Share of the Net Pension Liability to Changes in the Discount Rate

The following presents the District's proportionate share of the net pension liability calculated using the discount rate of 7.15%, as well as the District's proportionate share of the net pension liability if it was calculated using a discount rate that is one percentage point lower (6.15%) or higher (8.15%), than the current rate:

June 30, 2020	1%	Decrease (6.15%)	Dis	Current count Rate (7.15%)	1%	% Increase (8.15%)
District's proportionate share of the net pension liability	\$	667,478	\$	359,790	\$	105,815

Pension Plan Fiduciary Net Position

Detailed information about the pension plan's fiduciary net position is available in CalPERS's separately issued Comprehensive Annual Financial Report.

June 30, 2020

11. POST-EMPLOYMENT BENEFITS OTHER THAN PENSION BENEFITS

The District provides post-employment health care benefits to qualifying employees through a single-employer defined benefit healthcare plan administered by CalPERS (the Plan). Employees hired before July 1, 1999 were eligible for post-retirement health coverage. Employees hired after July 1, 1999 may obtain health insurance coverage through CalPERS, but such coverage is not paid for by the District.

Employees Covered

Employees covered by the benefit terms of the Plan consisted of:

June 30, 2020

Inactive Plan members or beneficiaries currently receiving benefit payment	1
Active Plan members	-
Total	1

Contributions

The contribution requirements of Plan members and the District are established and may be amended by the District's Board of Directors. Currently, the District's policy is to contribute to the Plan on a pay-as-you-go basis. For the year ended June 30, 2020, the District contributed \$1,668, representing premium payments on behalf of plan members.

Net Other Post-Employment Benefits (OPEB) Liability

The District's net OPEB liability for the Plan is measured as the total OPEB liability, less the Plan's fiduciary net position. The total OPEB liability of the Plan is measured as of June 30, 2020, using the alternative measurement method. The June 30, 2020 total OPEB liability was based on the alternative measurement method and assumptions as shown below:

Valuation date	June 30, 2020	
Actuarial cost method	Entry age normal	
Actuarial assumptions:		
Salary increases	2.00%	
Discount rate	1.18%	
Healthcare cost trend	4.00%	

June 30, 2020

In addition, the following simplifying assumptions were made:

Retirement Age for Active Employee: Based on the historical average retirement age for the covered group, the active plan member was assumed to retire at age 62.

Marital Status: Marital status of the member at the calculation date was assumed to continue throughout retirement.

Mortality: Life expectancies were based on mortality table.

Turnover: The active member is expected to remain employed until retirement.

Health Insurance Premiums: The 2020 health insurance premiums were used as the basis for calculation of the present value of total benefits paid.

Discount Rate

The discount rate used to measure the total OPEB liability was 1.18%. The discount rate is based on the index for 20-year, tax-exempt general obligation municipal bonds with an average rating of AA/Aa or better as required under GASB Statement No. 75.

Changes in the Total OPEB Liability

The changes in the total OPEB liability for the Plan are as follows:

Year Ended June 30, 2020

Total OPEB Liability Changes in assumptions Benefit payments - including refunds of employee contributions	\$ (2,074) (1,668)
Net Change in Total OPEB Liability	(3,742)
Total OPEB Liability - Beginning of Year	37,978
Total OPEB Liability - End of Year	34,236
Covered-employee payroll	771,283
District's total OPEB liability as a percentage of covered-employee payroll	4.44%

June 30, 2020

Sensitivity of the Total OPEB Liability to Changes in the Discount Rate

The following presents the District's total OPEB liability calculated using the discount rate of 1.18% as well as the District's total OPEB liability if it was calculated using a discount rate that is one percentage point lower (0.18%) or one percentage point higher (2.18%) than the current rate:

	Current						
June 30, 2020	1%	Decrease (0.18%)	Discount Rate (1.18%)		1% Increase (2.18%)		
Total OPEB liability	\$	36,385	\$	34,236	\$	32,246	

Sensitivity of the Total OPEB Liability to Changes in the Healthcare Cost Trend Rate

The following presents the District's total OPEB liability calculated using the healthcare cost trend rate of 4.00% as well as the District's total OPEB liability if it was calculated using a discount rate that is one percentage point lower (3.00%) or one percentage point higher (5.00%) than the current rate:

June 30, 2020	1% Decrease (3.00%)	ealth Cost end Rates (4.00%)	1% Increase (5.00%)		
Total OPEB liability	\$ 33,230	\$ 34,236	\$ 35,276		

OPEB Expense

For the year ended June 30, 2020, the District recognized OPEB expense of \$1,668.

Alternative Measurement Method Assumptions

The alternative valuation method of an ongoing plan involves estimates of the value of reported amounts and assumptions about the probability of occurrence of events in the future. Examples include assumptions about future employment, mortality, and health care cost trends. Amounts determined regarding the funded status of the plan, and the annual required contributions of the employer, are subject to continual revision as actual results are compared with past expectations and new estimates are made about the future.

Projections of benefits for financial reporting purposes are based on the substantive plan (the plan as understood by the employer and plan members) and include the benefits provided at the time of each valuation and the historical pattern of benefit costs at that point. The assumptions used include techniques that are designed to reduce short-term volatility in actuarial accrued liabilities and the actuarial value of assets consistent with the long-term perspective of the calculations.

June 30, 2020

The following simplifying assumptions were made:

Retirement Age for Active Employee: Based on the historical average retirement age for the covered group, the active plan member was assumed to retire at age 62.

Marital Status: Marital status of the member at the calculation date was assumed to continue throughout retirement.

Mortality: Life expectancies were based on mortality table.

Turnover: The active member is expected to remain employed until retirement.

Health Cost Trend Rate: A rate of 2.562 was used.

Health Insurance Premiums: The 2019 health insurance premiums were used as the basis for calculation of the present value of total benefits paid.

Inflation Rate and Payroll Growth Rate: Rates were not used.

12. RISK MANAGEMENT

The District has obtained general liability, auto liability, property, boiler and machinery coverage, and public officials' errors and omissions insurance through the California Association for Park and Recreation Insurance (CAPRI), a risk-sharing joint powers authority. CAPRI maintains a self-insured retention (SIR) of \$1,000,000 for its general and auto liability insurance. CAPRI has contracted out for the additional insurance coverage as listed below:

General liability	\$ 25,000,000
Auto liability	\$ 25,000,000
Public officials' errors and omissions	\$ 25,000,000
Property	\$ 25,000,000
Earthquake	\$ 5,000,000
Flood	\$ 10,000,000

The Agreement for Formation provides that CAPRI will be self-sustaining through member premiums. CAPRI reinsures through commercial companies (excess liability) for claims up to \$10,000,000 for general and automobile liability and all risk property insurance, including boiler and machinery coverage, which is subject to a \$2,000 deductible occurrence payable by the District. Earthquake and Flood claims are subject to a \$50,000 deductible per occurrence. Financial statements for CAPRI are available at the District's office for fiscal year ending June 30, 2020.

The District has obtained workers' compensation insurance through the California Association for Park and Recreation Insurance (CAPRI), a risk-sharing joint powers authority. Membership in the California Association of Recreation and Park Districts is required when applying for CAPRI.

June 30, 2020

13. RECENT ACCOUNTING PRONOUNCEMENTS

In June 2017, GASB issued Statement 87, *Leases*. This statement improves accounting and financial reporting for leases by governments. This statement requires recognition of certain lease assets and liabilities for leases that previously were classified as operating leases and as inflows or outflows of resources recognized based on the payment provisions of the contract. It establishes a single model for lease accounting based on the foundation principles that leases are financing of the right to use an underlying asset. Under this statement, a lessee is required to recognize a lease liability and an intangible right-to-use lease asset, and the lessor is required to recognize a lease receivable and deferred inflow of resources, thereby enhancing the relevance and consistency of information about governments' leasing activities. The District's management has not yet determined the impact that the implementation of the standard, which is required on July 1, 2020, will have on the district's financial statements, if any.

14. SUBSEQUENT EVENTS

Subsequent events have been evaluated through January 6, 2021, which is the date the financial statements were available to be issued.

On July 8, 2020, the District received payment from Pacific Gas & Electric (PG&E) to resolve the District's claims against PG&E resulting from the 2018 Camp Fire. The settlement value was determined via mediation and the Bankruptcy Court later incorporated and confirmed payments as part of a plan of reorganization filed by PG&E in it's Chapter 11 bankruptcy case. The District received approximately \$38,558,560 as part of the settlement. The settlement will allow the District to survive the loss of tax and program revenue over the next two decades and allow the District to maintain operations and services, and potentially expand recreational opportunities to residents within the District.

On August 12, 2020, the District entered into a grant agreement with the State of California – Sierra Nevada Conservancy to receive \$220,700 for the acquisition of approximately 11.5 acres of land commonly known as Noble Park addition (Barch) and Oak Creek Park addition (Baker), located in Butte County.

As a result of the spread of the COVID-19 coronavirus, economic uncertainties have arisen which are likely to negatively impact revenues. Other financial impact could occur, though such potential impact is unknown at this time.

This is a challenging time not only for our country but also for the community. The District takes the safety and health of our community and staff very seriously. The District has chosen to take actions to limit the spread of this virus. Therefore, the District has made the tough decision to cancel or postpone programs in several areas.



BUDGETARY COMPARISON SCHEDULE

Year Ended June 30, 2020	Budget			Actual		Change
OPERATING REVENUES						
Program service fees	\$	276,400	\$	137,693	\$	(138,707)
Property taxes		1,445,600		1,800,111		354,511
Impact and development fees		63,200		227,012		163,812
Grant revenue		144,200		652,202		508,002
Donations		66,000		63,303		(2,697)
Other operating revenues		4,000		15,404		11,404
Total Operating Revenues		1,999,400		2,895,725		896,325
OPERATING EXPENSES						
Salaries and benefits		1,409,980		1,087,399		(322,581)
Services and supplies		765,250		1,023,786		258,536
Depreciation		-		249,581		249,581
Total Operating Expenses		2,175,230		2,360,766		185,536
Operating Income (Loss)		(175,830)		534,959		710,789
NONOPERATING REVENUE (EXPENSE)						
Investment income		7,000		51,182		44,182
Loss on disposal of assets		-		(82,464)		(82,464)
Interest expense		-				
Total Nonoperating Revenue (Expense)	1	7,000		(31,282)		(38,282)
CHANGE IN NET POSITION		(168,830)		503,677		672,507
OTHER BUDGETED ITEMS						
Purchase of Fixed Assets		(78,000)		-		78,000
Contributions to Other Agencies		(15,100)		-		15,100
Appropriation for Contingencies		(100,000)				100,000
CHANGE IN NET POSITION						
LESS OTHER BUDGETED ITEMS	\$	(361,930)	\$	503,677	\$	865,607

NOTES TO REQUIRED SUPPLEMENTARY INFORMATION

Budgets and Budgetary Accounting

As required by state law, the District prepares and legally adopts a final operating budget. Public hearings were conducted on the proposed and final budget to review all appropriations and the sources of financing.

The budget for the general fund is adopted on the modified accrual basis of accounting. The budget for the general fund is the only legally adopted budget.

At the object level, actual expenditures cannot exceed budgeted appropriations. Management can transfer budgeted amounts between expenditure accounts within an object without the approval of the Board of Directors. Significant amendments and appropriation transfers between objects or funds must be approved by the Board of Directors. Appropriations lapse at fiscal year-end.

The budgetary data presented in the accompanying financial statements includes all revisions approved by the Board of Directors.





INDEPENDENT AUDITOR'S REPORT ON INTERNAL CONTROL OVER FINANCIAL REPORTING AND ON COMPLIANCE AND OTHER MATTERS BASED ON AN AUDIT OF FINANCIAL STATEMENTS PERFORMED IN ACCORDANCE WITH GOVERNMENT AUDITING STANDARDS

To the Board of Directors Paradise Recreation and Park District Paradise, California

I have audited, in accordance with the auditing standard generally accepted in the United States of America and the standards applicable to financial audits contained in *Government Auditing Standards*, issued by the Comptroller General of the United States, and the State Controller's *Minimum Audit Requirements for California Special District*, the financial statements of the governmental activities, the business-type activities, each major fund, and the aggregate remaining fund information of Paradise Recreation and Park District (the District), a political subdivision of the state of California, as of and for the year ended June 30, 2020, and the related notes to the financial statements, which collectively comprise the District's basic financial statements and have issued my report thereon dated January 6, 2021.

Internal Control Over Financial Reporting

In planning and performing my audit of the financial statements, I considered the District's internal control over financial reporting (internal control) to determine the audit procedures that are appropriate in the circumstances for the purpose of expressing my opinions on the financial statements, but not for the purpose of expressing an opinion on the effectiveness of the District's internal control. Accordingly, I do not express an opinion on the effectiveness of the District's internal control.

A deficiency in internal control exists when the design or operation of a control does not allow management or employees in the normal course of performing their assigned functions, to prevent, or detect and correct misstatements on a timely basis. A material weakness is a deficiency, or combination of deficiencies, in internal control such that there is a reasonable possibility that a material misstatement of the entity's financial statements will not be prevented, or detected and corrected on a timely basis. A significant deficiency is a deficiency, or a combination of deficiencies, in internal control that is less severe than a material weakness, yet important enough to merit attention by those charged with governance.

My consideration of internal control was for the limited purpose described in the first paragraph of this section and was not designed to identify all deficiencies in internal control that might be material weaknesses or significant deficiencies and therefore, material weaknesses or significant deficiencies may exist that have not been identified. Given these limitations, during my audit I did not identify any deficiencies in internal control that I consider to be material weaknesses. However, material weaknesses may exist that have not been identified.

INDEPENDENT AUDITOR'S REPORT ON INTERNAL CONTROL OVER FINANCIAL REPORTING AND ON COMPLIANCE AND OTHER MATTERS BASED ON AN AUDIT OF FINANCIAL STATEMENTS PERFORMED IN ACCORDANCE WITH GOVERNMENT AUDITING STANDARDS Continued

Compliance and Other Matters

As part of obtaining reasonable assurance about whether the District's financial statements are free of material misstatement, I performed tests of its compliance with certain provisions of laws, regulations, contracts, and grant agreements, noncompliance with which could have a direct and material effect on the determination of financial statement amounts. However, providing an opinion on compliance with those provisions was not an objective of my audit; and, accordingly, I do not express such an opinion. The results of my tests disclosed no instances of noncompliance that are required to be reported under *Government Auditing Standards*.

District's Response to Findings

The District's responses to the findings identified in my audit are described in the accompanying schedule of findings. The District's responses were not subjected to the auditing procedures applied in the audit of the financial statements and, accordingly, I express no opinion on them.

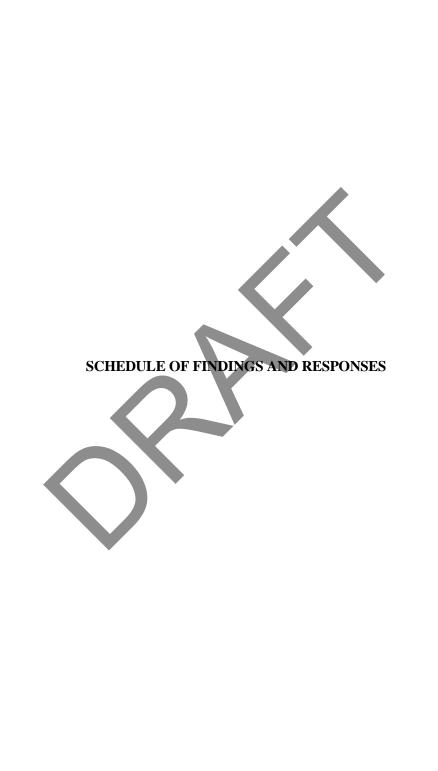
Purpose of this Report

The purpose of this report is solely to describe the scope of my testing of internal control and compliance and the results of that testing, and not to provide an opinion on the effectiveness of the entity's internal control or on compliance. This report is an integral part of an audit performed in accordance with *Government Auditing Standards* in considering the entity's internal control and compliance. Accordingly, this communication is not suitable for any other purpose.

Holly B. Pladson, CPA

January 6, 2021

Chico, California



SCHEDULE OF FINDINGS AND RESPONSES

June 30, 2020

PAYROLL

2020-01

Control Deficiency

Condition

During the test of controls over payroll transactions, it was noted that three of the 40 employees selected were not paid for actual hours worked, per the employee time sheets submitted.

Criteria

The District Accountant needs to double check the accuracy of the hours worked per the time sheets submitted prior to processing payroll.

Effect

Employees could be paid inaccurately for the actual number of hours worked.

Recommendation

Employee time sheets need to be recalculated for the hours worked. The District Accountant should initial the total hours worked.

Response

The District Accountant will implement immediately.

SCHEDULE OF FINDINGS AND RESPONSES

June 30, 2020

CASH DISBURSEMENTS

2020-02

Control Deficiency

Condition

During the test of controls over non-payroll transactions, it was noted that two of the 40 items tested did not have supporting documentation.

Criteria

Cash disbursements need to be supported by proper supporting documentation, account coding, and approval prior to payment.

Effect

Sufficient controls over expenditures are not in place to prevent invoices from being paid without supporting documentation or approval.

Recommendation

All receipts should be reviewed by the District Accountant for supporting documentation and approval before being paid.

Response

The District Accountant will implement immediately.